

# SF INDICATOR TRIM

Retrofit of Mortise SF Trim with Fan Indicator

- Outside and Inside Indicators in high contrast red and green with large text for color impaired vision
- Indication of lock status reduces contamination (fewer touches) on the outside and improves security (easy to verify that door is locked) on the inside

#### **APPLICATION**

Available for locks with several ANSI/BHMA functions, SF Indicator Trim is suited for a wide range of applications, including Hospitality, Commercial, Multi-Use facilities, and office openings requiring privacy indication

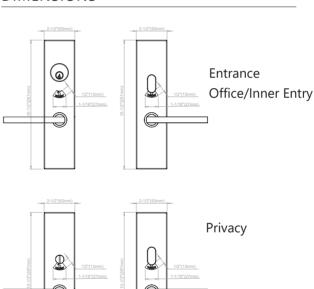
#### **SPECIFICATION**

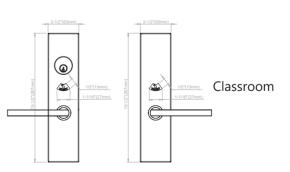
Handing	Specify handing for all functions
Lever Spindle	8mm x 8mm square
Thumbturn Spindle	5mm x 5mm square
Center to	Lever to Cylinder: 3-7/8" (98mm)
Center	Lever to Thumbturn: 2-11/16" (68mm
Plate Size	2-1/2" x 10-1/12" (63mm x 267mm)
Cylinder	Schlage C keyway 6 pin mortise cylinder with 2 keys standard. Optional keyways, keying services, and IC cores available

#### **FINISH**

- Satin Stainless Steel -32D, Bright Stainless Steel -32
- CeraMax Ceramic Coating C19G Graphite Black, C19 Flat Black, CGY Stormy Grey, CDB Dark Bronze
- Please see Finish Solutions on INOX Website for special order finishes

#### **DIMENSIONS**







#### **Privacy with Coin Turn Indicator** MC7096 (ANSI: F22)

Latchbolt operated by lever from either side except when outside lever is locked by inside thumbturn



- Operating inside lever, closing door or operating outside emergency release coin turn unlocks outside lever
- When outside lever is locked, fan indicator message is displayed outside/
- Inside lever is always free for immediate egress



#### **Classroom with Indicator** MC7070 (ANSI: F05)

Latchbolt operated by lever from either side, except when outside lever is locked from outside by key



- When outside lever is locked, latchbolt is retracted by key or by operating key and outside lever from outside or by operating inside lever
- Auxiliary latch deadlocks latchbolt when door is closed
- When outside lever is locked, fan indicator message is displayed outside/
- Inside lever is always free for immediate egress



#### **Entrance with Indicator** MC7438 (ANSI: F04)

- Latchbolt operated by lever from either
- Deadbolt operated by key outside or thumbturn inside



- Operating inside lever retract bolts; outside remains unlocked
- Auxiliary deadlocks latchbolt when door is closed
- When outside lever is locked, fan indicator message is displayed outside/
- Inside lever is always free for immediate egress



#### Office/Inner Entry with Indicator MC7050 (ANSI: F04)

Latchbolt operated by lever unless outside lever is locked by key or thumbturn inside




- When outside lever is locked, latchbolt can be retracted by key outside or inside
- No deadbolt; auxiliary latch deadlocks latchbolt
- When outside lever is locked, fan indicator message is displayed outside/
- Inside lever is always free for immediate egress

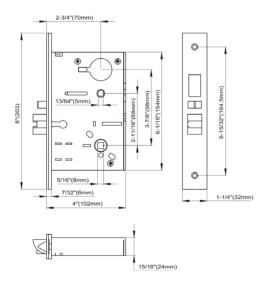




#### MORTISE LOCKCASE



- 1. 1" throw, heavy duty stainless steel deadbolt
- 2. Auxiliary latch deadlocks latch bolt when door is closed, providing extra security
- 3. Guarded, two-piece stainless steel 3/4" latch bolt projection with mechanical anti-friction tongue
- 4. Field reversible: latch direction can be easily reversed without opening lock case
- 5. 6-pin solid brass mortise cylinder



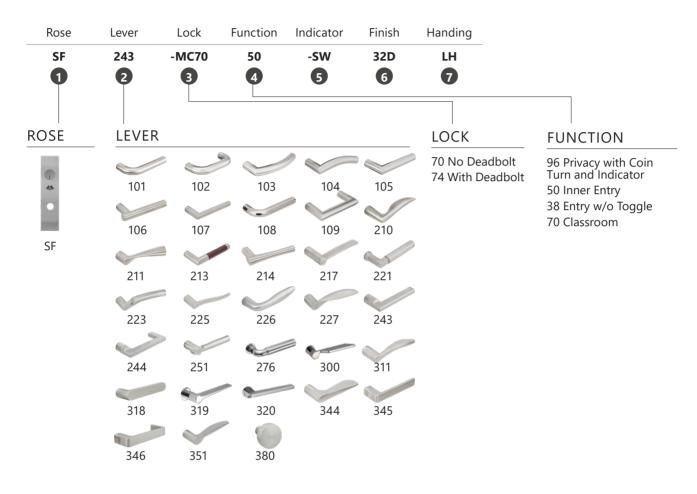
#### **SPECIFICATIONS**

Door Thickness	1-3/4" (45mm) standard
	Thick Door Kits available
Backset	2-3/4" (70mm)
Handing	Specify handing for all functions
Lockcase	Field reversible without disassembly
Lever Spindle	8mm x 8mm square
Thumbturn Spindle	5mm x 5mm square
Center to	Lever to Cylinder: 3-7/8" (98mm)
Center	Lever to Thumbturn: 2-11/16" (68mm)
Case Size	4" x 6-1/16" x 15/16" (102mm x 154mm x 24mm)
Deadbolt	1" (25mm) throw in stainless steel
Latchbolt	3/4" (19mm) anti-friction throw
Cylinder	Schlage C keyway 6 pin mortise cylinder with 2 keys standard. Optional keyways, keying services, and IC cores available
Lockcase	Heavy gauge plated steel
Strike	ANSI stainless steel strike, 4-7/8" x 1-1/4" curved, field reversible
UL	UL listed for 3-hour fire door



#### HOW TO ORDER LOCKSETS

Use the sequence below to order mortise locksets specification. Please see price book for parts or additional service upcharge.



### 5 INDICATOR

SW = Single Window

DW = Dual Window

### 6 FINISH

Standard:











## 7 HANDING

RH = Right Hand

LH = Left Hand

RHR = Right Hand Reverse

LHR = Left Hand Reverse