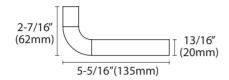
101 Cologne Lever

Interior Leversets





FUNCTION

TL4 Tubular Latch Set with RA, SE, GT or GS or SH Plate

TL7 Magnetic Latch Set with RA, SE, GT or GS or SH Plate

Tubular Entry set with deadbolt and LA, SF, SH Plate

Tubular Handleset with NY, ME Plate

Entry, 2-3/8" = C563 Entry, 2-3/4" = C573 Dummy = TDP

Multipoint Trim with BP, MU Plate

Passage = MA10 Full Dummy = MADP
Patio US Cylinder = MA15 Entry US Cylinder = MA55
Patio Euro Cylinder = MA25 Entry Euro Cylinder = MA35
Half Passage / Half Dummy = MA20

Mortise Locks for Handlesets with NY, MH, ME, BW Plate

Mortise Locksets with XRA, XSE, XGT, XGS or LA, SF Plate

Passage = 10 Privacy = 40

Entry w/ Toggle = 53 Entry = 50

Entry w/o Toggle = 38 Storeroom = 80

Classroom = 70 Dummy Pair = MDP

SPECIFICATIONS

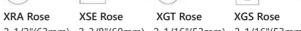
Door Thickness 1-3/8" to 1-3/4" (35mm to 45mm)
5-5/16" x 2-7/16" x 13/16"

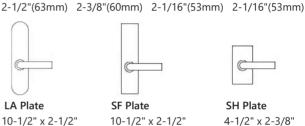
Lever Dimensions (135mm x 62mm x 20mm)

Material Trim: Stainless Steel

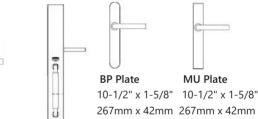
ESCUTCHEON OPTIONS







10-1/2" x 2-1/2" 10-1/2" x 2-1/2" 267mm x 63mm 267mm x 63mm



115mm x 60mm

 NY/MH Plate
 ME/BW Plate

 10-9/16" x 2-1/2"
 18-1/8" x 2-1/2"

 268mm x 63mm
 460mm x 63mm

FINISH



Disclaimer: This document contains design concepts and specifications in development as a work in progress. INOX reserves the right to modify any and all parts of product design, dimensions, specifications, functions, and proprietary configurations at any time. Updated revisions will be released at INOX's discretion. Please contact Unison Hardware, Inc., to inquire about updated information before specifying and ordering this product.